

Mackenzie Greenchip Team

# The Great Energy Transition is underway



# Are asset owners ready for the leap?

No light. No water. No heat. Millions living in Texas in February 2021 experienced first-hand the devastating impact of an outmoded energy infrastructure in the face of climate change. As the state's energy grid shut down due to an unprecedented winter storm, people were left without power and water for days while the local economy was largely taken offline. Texas utility company, Brazos Electric Power, has since filed for bankruptcy protection - likely the first of many to come.

Asset owners have for years known and understood the risks associated with climate change - the threat it poses to companies, countries and people. And they've taken action. We've seen the signing of the UN Principles for Responsible Investing by scores of asset owners and managers and large scale divestment from fossil fuels by individuals and institutions representing over US\$14 trillion.<sup>1</sup>

But while signatures and divestment can help, they won't power the future. Facing us on the road ahead is a giant economic and societal leap from old ways of producing and consuming energy to a new energy economy that is sustainable, effective and looks nothing like what's in place today.

Dubbed the "Great Energy Transition", this jump from old to new is happening now and it's being driven by powerful themes that are fundamentally changing how we produce and consume energy.

Fueling this transition is a large and growing set of industries, sectors, and companies that are doing and making what's needed to support the transformation. We believe this represents an unprecedented opportunity for asset owners to invest early on and make a meaningful contribution to a sustainable future. But getting exposure to these opportunities can be a challenge - especially if asset owners take too narrow an investment approach.



### **Author**

**John A. Cook,** CIM Senior Vice President, Portfolio Manager and Investor Engagement, Team Co-Lead Mackenzie Greenchip Team



## When ESG integration alone isn't enough

Environmental, social and governance (ESG) managers saw tremendous inflows in 2020 even in the midst of the COVID-19 pandemic. During the year, global assets in ESG ETFs alone more than doubled and now stand at approximately US\$200 billion.<sup>2</sup> The Global Sustainable Alliance Review reported that ESG integration ranks among the largest sustainability strategies globally, with \$17.6 trillion in assets in 2018 (a figure that has likely grown since).<sup>3</sup>

On the surface at least, an ESG integrated approach sounds like it's checking all the right boxes for asset owners when it comes to investing sustainably. Look under the hood, however, and some limits become evident.

A side by side comparison of sector exposure in the MSCI and MSCI ESG indices (focused primarily on companies with positive ESG behaviours) shows the two are barely distinguishable from one another (Figure 1). Contrast that to the sector exposure of our Global Environmental Equity fund and FTSE Environmental Opportunities – where industrials and utilities are leading the way, two sectors in

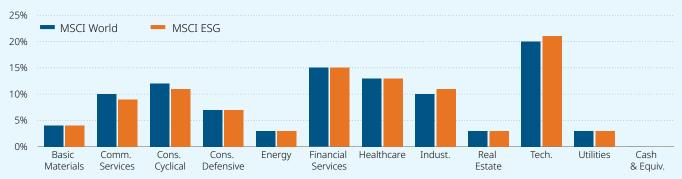
which companies are actually doing the work needed to transition to new forms of energy (Figure 2).

It's the same story when looking at the top five holdings of the MSCI and the MSCI ESG indices: both include Apple, Microsoft, Amazon, and Alphabet. No difference, no diversification (Figure 3). While these companies should be commended for providing leadership and working to lower their carbon footprints, they provide little direct exposure to the drivers of the energy transition and backing them, at the expense of thematic allocations, won't help us avoid a climate disaster.

Focusing only on ESG integrated strategies can limit investors' potential to benefit from the growth that is going to come with the energy transition. On the other hand, we believe companies that make the "stuff" for the low carbon, sustainable economy represent a massive opportunity for investors, provided they start looking in the right place.

Figure 1 | Sector Exposure - MSCI World vs. MSCI ESG (February 2021)

A side by side comparison of the sector exposure of the MSCI and MSCI ESG indices shows the two are barely distinguishable.

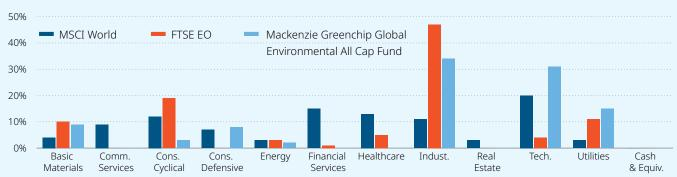


Source: Morningstar Direct - as of Dec. 31, 2020



# Figure 2 | Sector exposure – MSCI World vs FTSE EO vs Mackenzie Greenchip Global Environmental All Cap Fund

Environmental focus offers real exposure to sectors where companies are doing the work needed to transition to new forms of energy.



Source: Morningstar Direct – as of Dec. 31, 2020

### Figure 3 | Top Holdings - ESG vs. Environmental\*

Companies in Mackenzie Greenchip Global Environmental All Cap Fund and FTSE Environmental Opportunities show clear exposure to the technology, products and services driving the transition away from old forms of energy. MSCI and MSCI ESG are nearly identical.

Top 10	MSCI	MSCI ESG	Mackenzie Greenchip Global Environmental All Cap Fund	FTSE EO
1	Apple Inc	Apple Inc	Canadian Solar Inc	Tesla Inc
2	Microsoft Corp	Microsoft Corp	JinkoSolar Holding Co Ltd ADR	Honeywell International Inc
3	Amazon.com Inc	Amazon.com Inc	ON Semiconductor Corp	Danaher Corp
4	Facebook Inc A	Alphabet Inc A	Alstom SA	Linde PLC
5	Alphabet Inc Class C	Facebook Inc A	United Natural Foods Inc	Siemens AG
6	Alphabet Inc A	Tesla Inc	Daqo New Energy Corp ADR	Keyence Corp
7	Tesla Inc	Alphabet Inc Class C	Enel SpA	ЗМ Со
8	Johnson & Johnson	NVIDIA Corp	Signify NV	Iberdrola SA
9	JPMorgan Chase & Co	Johnson & Johnson	Suez SA	Deere & Co
10	NVIDIA Corp	The Home Depot Inc	Vishay Intertechnology Inc	Enel SpA

Source: Morningstar Direct – as of Dec. 31, 2020



## The power of environmental thematic

Environmental thematic strategies identify industries and companies based on themes driving climate change as well as the solutions to facilitate the leap from old to new forms of energy. Those opportunities revolve to a great extent around how we create and use energy – and they are vast.

Today, the world consumes about 14 billion tons of oil equivalent energy (160,000TWh) each year to power our \$88 trillion global economy.<sup>4</sup> A stunning 84% of this energy comes from fossil fuels.<sup>5</sup> At the same time, much of our current power infrastructure will exceed its operating lifespan and need to be replaced - that at a time when global electricity demand has been growing at 2.8% a year.<sup>6</sup>

The solutions to this problem are right in front of us. Since 2012, solar and wind power have been gaining market share. And, although solar is about two to three per cent and wind about five to six per cent of current global generation, the cost of building new plants is half that of building new gas or coal generating plants.<sup>7</sup> Last year alone, 90% of new electricity generating investment went to renewables.<sup>8</sup>

But it's still not enough. Back in 2009, the International Energy Agency (IEA) predicted the world would need \$37 trillion in investment by the year 2030 to stabilize greenhouse gas emissions at sustainable levels and to avert the worst of climate change. According to the OECD, \$2.5 trillion in annual investment is required to deliver on its climate change goals. In each of the past four years, however, investment has only been about \$800 billion, leaving a \$1.7 trillion gap.

That gap is growing. The IEA estimates that annual investment in low carbon power and energy infrastructure solutions will have fallen by one-fifth in 2020 due to COVID-19, with the steepest drop in energy efficiency (Figure 4).<sup>11</sup> Investment has already been dropping for years – between 2017 and

2019, investment in the power sector went from \$782 billion down to \$757 billion, even before the pandemic took hold. As the energy supply and demand equation changes, this investment gap needs to be filled.

To understand where the Great Energy Transition is already having a profound impact, you need only look at how some major sectors are changing and the investment that will be needed in the coming years:

**Transportation:** Cars and buses increasingly will be powered by electricity.

**Construction:** LED lights are replacing incandescent and fluorescent bulbs, while gas and oil furnaces are being replaced with electrified heat pumps optimized with computerized building energy management software systems.

**Manufacturing**: Specialized engineering firms are redesigning factories, replacing old blowers, stampers, conveyor belts with energy efficient ones driven by variable speed motors, power management semiconductors and computer systems.

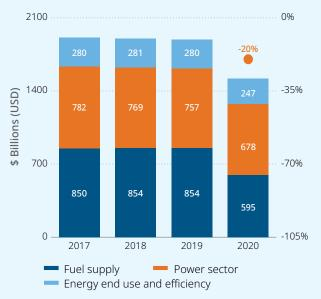
**Agriculture**: New precision technologies will change how we fertilize and irrigate agriculture.

It's also worth noting that, while thematic strategies offer exposure to some big names like Tesla, 3M or Honeywell, the vast majority of holdings are companies that are probably unfamiliar to most people. Instead, thematic investors can tap into an opportunity that includes manufacturers of power infrastructure and companies that produce and sell the equipment needed to make the economy is more resilient for the future. While they aren't big brand names, these companies have vitally needed products and services.



# Figure 4 | Investment in energy on the decline – IEA

Energy investment is estimated to have fallen by onefifth in 2020 due to COVID-19, with the steepest drop in energy efficiency according to a report by the IEA (Figure 4).



Source: IEA, Total global energy investment, 2017-2020, IEA, Paris https://www.iea.org/data-and-statistics/charts/total-global-energy-investment-2017-2020

### **Blue-chips of tomorrow**

Although there is a \$1.7 trillion gap to be filled, the timing couldn't be better in our view. Right now, technological advances are pushing down the cost curves on key investments like wind, solar, batteries and the biomaterials that provide an alternative to petrochemicals. That evolving cost efficiency appears to have created a tremendously positive space for investors - but it won't last forever.

We anticipate that today's innovative companies will soon become tomorrow's blue-chip leaders in the green economy - as that happens, their prices are expected to rise along with demand. And it's not just about doing good and powering the future.

### **Final words**

Given the spectrum of opportunities, we believe asset owners can't get enough exposure to this transition through typical ESG integrated strategies alone. They must also consider allocating to investments more directly involved in the Great Energy Transition and through an environmental thematic lens. In our view, ESG should be viewed as one tool in the kit - but it likely isn't the entire solution. A thematic approach can help investors to zero in on themes that matter.

The energy leap has created a myriad of new ways of thinking about and addressing climate change - and it truly is the path forward to a sustainable future.



- 1 Source: Go Fossil Free
- 2 Source: Lifting the Lid on ETF Investment. CIBC, February 15, 2021
- 3 Global Sustainable Investment Review. Global Sustainable Investment Alliance, 2018.
- 4 BP Statistical Review of World Energy 2020 & Our World in Data 2019
- 5 BP Statistical Review of World Energy 2020 & IEA April 2020
- 6 Global Energy Statistical Yearbook 2020
- 7 Lazard Levelized Cost of Energy Analysis 2020
- $8 \quad \text{Tech Crunch November 2020 \& Renewable energy defies Covid-19 to hit record growth in 2020 The Guardian November 2020} \\$
- 9 "World needs \$48 trillion in investment to meet its energy needs to 2035." International Energy Agency, 2014.
- 10 Private Finance for Sustainable Development. Remarks by Angela Gurria, OECD, January 29, 2020.
- 11 World Energy Investment 2020. IEA, May 2020

Commissions, trailing commissions, management fees and expenses all may be associated with mutual fund investments. Please read the prospectus before investing. Mutual funds are not guaranteed, their values change frequently and past performance may not be repeated. This document may contain forward-looking information which reflect our or third party current expectations or forecasts of future events. Forward-looking information is inherently subject to, among other things, risks, uncertainties and assumptions that could cause actual results to differ materially from those expressed herein. These risks, uncertainties and assumptions include, without limitation, general economic, political and market factors, interest and foreign exchange rates, the volatility of equity and capital markets, business competition, technological change, changes in government regulations, changes in tax laws, unexpected judicial or regulatory proceedings and catastrophic events. Please consider these and other factors carefully and not place undue reliance on forward-looking information. The forward-looking information contained herein is current only as of March 20th 2021. There should be no expectation that such information will in all circumstances be updated, supplemented or revised whether as a result of new information, changing circumstances, future events or otherwise.

The content of this white paper (including facts, views, opinions, recommendations, descriptions of or references to, products or securities) is not to be used or construed as investment advice, as an offer to sell or the solicitation of an offer to buy, or an endorsement, recommendation or sponsorship of any entity or security cited. Although we endeavour to ensure its accuracy and completeness, we assume no responsibility for any reliance upon it.

©2021 Morningstar. All Rights Reserved. The information contained herein: (1) is proprietary to Morningstar and/or its content providers; (2) may not be copied or distributed; and (3) is not warranted to be accurate, complete or timely. Neither Morningstar nor its content providers are responsible for any damages or losses arising from any use of this information. Past performance is no guarantee of future results.

Morningstar data is shown as of the most recent reporting period by each fund family. Allocations may not equal 100% and will vary overtime. Assets contained within "Other" category are not classified by Morningstar. All information presented in this tool is for informational purposes only and is not intended to be investment advice. The information is not meant to be an offer to sell or a recommendation to buy any investment product. Unless otherwise noted, performance is shown before sales charge. For more fund information, click the POS Documents link.

All information is historical and not indicative of future results. Current performance may be lower or higher than the quoted past performance, which cannot guarantee results. Share price, principal value, and return will vary, and you may have a gain or a loss when you sell your shares. Performance assumes reinvestment of distributions and does not account for taxes. Performance may not reflect any expense limitation or subsidies currently in effect. Short-term trading fees may apply. To obtain the most recent month-end performance, visit Morningstar.com.

This material is for informational and educational purposes only. It is not a recommendation of any specific investment product, strategy, or decision, and is not intended to suggest taking or refraining from any course of action. It is not intended to address the needs, circumstances, and objectives of any specific investor. Mackenzie Investments, which earns fees when clients select its products and services, is not offering impartial advice in a fiduciary capacity in providing this sales and marketing material. This information is not meant as tax or legal advice. Investors should consult a professional advisor before making investment and financial decisions and for more information on tax rules and other laws, which are complex and subject to change.

© 2021 Mackenzie Investments. All rights reserved.